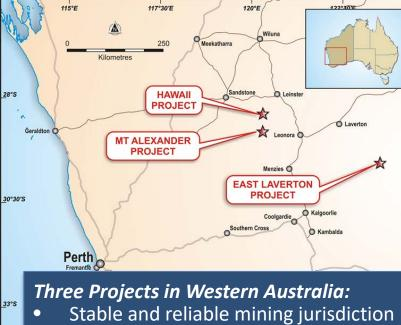


Nickel-Copper Sulphide Discovery Positions St George for Growth

> 23 April 2018 121 Mining Investment, Hong Kong



Successful Exploration - Overview



MT ALEXANDER DISCOVERY

- Exceptional discovery in Western Australia
- High-grade nickel-copper sulphides commence 30m from surface

Favourable Location:

- Located S-SW of world class nickel and gold mines of the Agnew-Wiluna Belt
- Close to infrastructure/processing plants

The Cathedrals, Stricklands and Investigators Prospects are located on E29/638, which is held in joint venture by Western Areas Limited (25%) and St George (75%). St George is the Manager of the Project with Western Areas retaining a 25% non-contributing interest in the Project (in regard to E29/638 only) until there is a decision to mine. St George has 100% of all other tenements at Mt Alexander.

Wiluna Group Granted Tenement 100% St George Application Tenement 100% St George Joint Venture Tenement 75% St George Honeymoon Well 25% Western Areas Nickel Mine Nickel Deposit Mt Keith Gold Mine **Base Metal VMS Project** High-grade Ni-Cu Sulphide Discovery \otimes Yakabindie Cosmos ometres **Rockys Reward** ଞ୍ଚ Perseverance Darlot Lawlers Waterloo Agnew \otimes Thunderbox Sinclair Bannockburn MT ALEXANDER "° King of the Hills PROJECT E29/972 E29/548 E29/954 Cathedrals E29/962 Gwalia Mount Ida E29/638 Copperfield 121°E

St George Mining Limited | ACN 139 308 973

Mt Alexander Project

Australia's Latest Nickel-Copper Sulphide Discovery

Shallow Depths

Mineralisation 30m from surface with ongoing definition drilling; low cost drilling and mining

<u>Large</u> <u>Mineral System</u>

Ni-Cu sulphides over a 4km strike of Cathedrals Belt

<u>High Grade and</u> <u>Polymetallic</u>

Nickel sulphide <u>plus</u> copper, cobalt and PGEs <u>Key battery/EV metals</u>

Excellent Metallurgy 18%Ni concentrate (plus Co and PGEs) 32%Cu concentrate Simple flotation process

Exploration Upside

200 km² of underexplored tenement package; ongoing exploration <u>On right</u>: Drill core from MAD56. The section of core is from an interval that returned assays of **3.15m @ 6.36%Ni**, **2.92%Cu, 0.20%Co and 5.03g/t total PGEs from 61.81m**





High Grade Mineralisation Thick Intersections

MAD71 (Stricklands Prospect):

17.45m @ 3.01%Ni, 1.31%Cu, 0.13%Co and 1.68g/t total PGEs from 37.45m including the massive sulphide zones of:

5.3m @ 4.39%Ni, 1.45%Cu, 0.21%Co and 2.09g/t total PGEs from 39.3m; 2.02m @ 5.05%Ni, 2.01%Cu, 0.21%Co and 3.31g/t total PGEs from 50.6m; and 0.5m @ 3.68%Ni, 3.9%Cu, 0.17%Co and 2.68g/t total PGEs from 54.4m.

MAD56 (Cathedrals Prospect):

- 7.5m @ 3.90%Ni, 1.74%Cu, 0.12%Co and 3.32g/t total PGEs from 57.8m including
- 3.15m @ 6.36%Ni, 2.92%Cu, 0.20%Co and 5.03g/t total PGEs from 61.81m

MAD60 (Investigators Prospect) – photo on right:

5.3m @ 4.95%Ni, 2.75%Cu, 0.16%Co and 4.55g/t total PGEs from 157.9m including

3m @ 6.40%Ni, 3.55%Cu, 0.21%Co and 5.25g/t total PGEs from 159.38m

- Drillout continues across the 4km Cathedrals Belt
- 100% strike rate: Ni-Cu sulphides in <u>every</u> EM (electromagnetic) conductor drilled at the Cathedrals Belt



Metallurgical Testwork Positive Results from Initial Test

High Recoveries from Ore:

- >99% recoveries of Ni and Cu to concentrates from preliminary testwork on massive sulphides
- No deleterious elements like MgO or arsenic (*on right*: copper being floated in the metallurgical test completed by Strategic Metallurgy Pty Ltd)
- Standard flotation process to concentrates

High Value Concentrate:

- Nickel concentrate with **18%Ni** (Nova is 13.5%Ni*)
- Copper concentrate with **32%Cu** (Nova is 29%Cu*)
- Cobalt grade of **0.55%Co** in nickel concentrate
- **PGEs + Au of 13.5 g/t** in nickel concentrate
- **PGEs + Au of 3.2 g/t** in copper concentrate

Clean and high grade concentrate will attract a premium price

* Nova Optimisation Study announced by IGO in ASX Release dated 14 December 2015



Project Economics

ST GEORGE MINING LIMITED

Opportunity for Low Costs/High Margins

Shallow Mineralisation	Existing Infrastructure	Clean Concentrate
 Low cost drilling/ low cost potential mining 	 Nearby processing plants 	 ✓ High grade Ni and Cu plus cobalt and PGEs
 ✓ Well defined zones of mineralisation 	 ✓ Close to existing roads, power 	✓ Excellent metallurgy



Strong indications for favourable project economics which will be assessed by scoping/feasibility studies

<u>Left</u>: Tim King Pit at Spotted Quoll mine at Forrestania (owned 100% by Western Areas Limited) where high grade nickel sulphides were mined from 60m below surface



Nickel – It's Time

Nickel Market Upswing in Cycle is Underway

Wood Mackenzie, Global Nickel Longterm Outlook, Dec 2017:

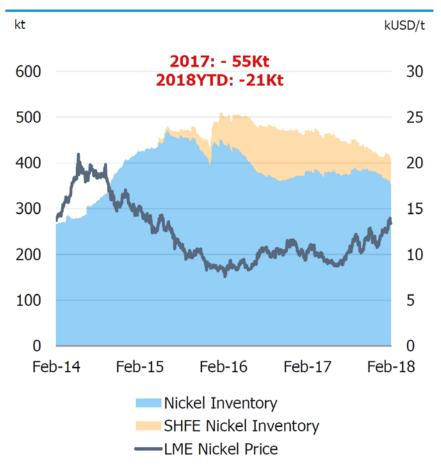
"We continue to forecast a nickel outlook of deepening deficits, falling stocks and rising prices."

"<u>Prices will continue to rise</u> as the market remains undersupplied and stocks are worked off."

"We envisage nickel prices ultimately reaching an annual average peak of approx. US\$25,000/t (US\$11.30/lb; real US\$2017) by 2025 before settling at our <u>long-term incentive price of</u> <u>US\$21,000/t (US\$9.50/lb, real)."</u>

<u>Stop Press</u>: Nickel price has record-breaking 7.4% surge on 18 April 2018

Total Exchange Inventories Continue to Fall



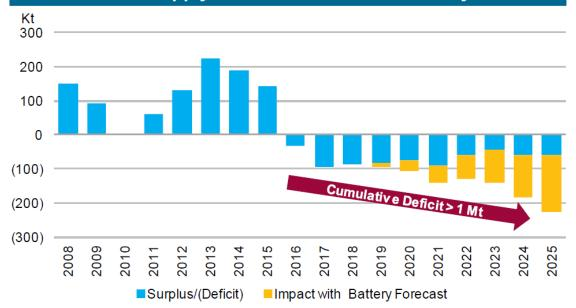
Source: Norilsk Nickel Presentation, 6 March 2018



EV Demand for Nickel Market Dynamics About to Change

Demand Rises on EV Revolution:

- Nickel sulphide (Class 1 nickel) is required for EV batteries; nickel pig iron, etc (Class 2) is not suitable for batteries
- 1Mt deficit in 2025 = price pressure
- Price divergence likely with nickel sulphide attracting a premium price



Global Nickel Supply/Demand Balance with Battery Forecast

Source: McKinsey Basic Materials Institute

St George Mining Limited | ACN 139 308 973



McKinsey & Co, The Future of Nickel: A Class Act, Nov 2017:

"A shortfall in class 1 nickel productions seems increasingly likely."

"Not only will nickel prices likely need to move towards incentive pricing but the future pricing mechanism is likely to reflect two distinct products; class 1 and class 2."

<u>Stop Press:</u> BHP announces increase in nickel production to meet demand in China where EV's are expanding faster than expected. 90% of BHP production to be sold for batteries: Bloomberg report on 18 April 2018

Nickel Price to Outperform Upside Compared to Other Metals



Commodity	Units	Current Price	LT Forecast	'Upside' LT v. Current	
Cobalt	US\$/t	91,500	43,200	(53%)	
Copper	US\$/t	6,950	7,280	4.7%	Nickel
Nickel	US\$/t	14,950	22,000	47%	offers significant
Zinc	US\$/t	3,200	2,830	(12%)	upside
Lead	US\$/t	2,350	2,250	(4.3%)	

US\$54,000/t

<u>Source</u>: Current prices as at 19 April 2018 by Kitco; LT Forecast by Wood Mackenzie (nickel forecast revised upwards in 2018 to US\$22,000/t)

Nickel Price Targets:

- Wood Mackenzie long-term forecast US\$22,000/t
- High in previous cycle (March 2007) –



St George – Investment Summary

St George - Market Profile Strong shareholder base and market support

Listed shares (SGQ): 278,743,160 Listed options (SGQOB): 24,579,714 SGQOB - exercise price of 20c, expiring on 30 Sept 2020.

Market cap:	A\$41m	(@15c per share)
Cash:	A\$4.2m	(at 31 March 2018)

Broad Shareholder Base

Over 3,500 shareholders including Australian and overseas institutions, high net worth and retail investors

Share Ownership

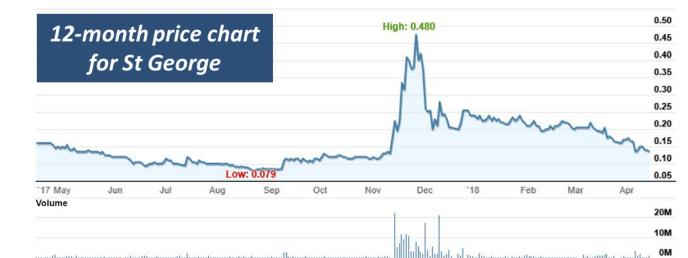
Тор 10:	19%	Тор 20:	27%
Directors:	6%		

Largest Shareholders

Impulzive: 4.5%	City Natural Res's: 3%
John Prineas: 4.4%	Oceanic Capital: 3%

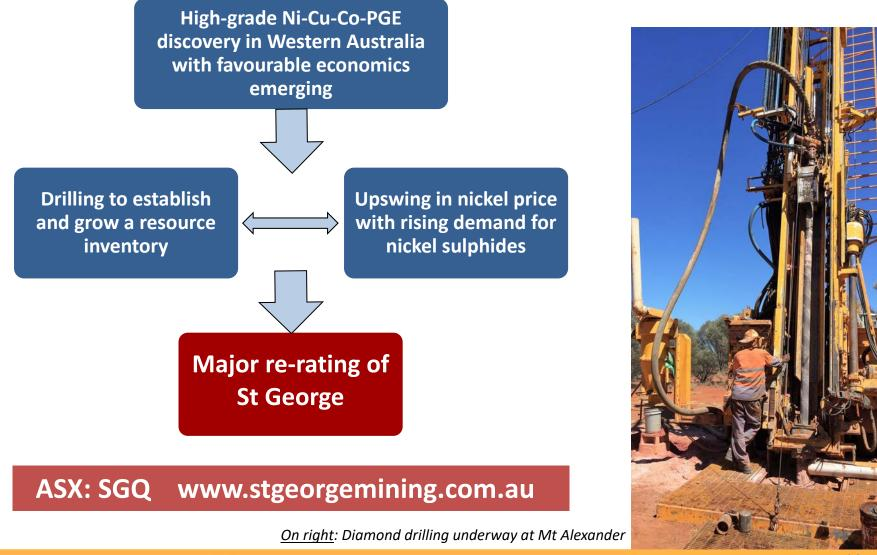
- Drilling is ongoing
- Strong newsflow continues
- Opportunity for share price rally







St George – Growth Nickel Stock Positioned for Re-rating



DISCLAIMER:

Certain statements contained in this presentation, including information as to the future financial or operating performance of St George Mining Limited (ASX:SGQ) and its projects, are forward looking statements:

-may include, among other things, statements regarding targets, estimates and assumptions in respect of mineral reserves and mineral resources and anticipated grades and recovery rates, production and prices, recovery costs and results, capital expenditures, and are or may be based on assumptions and estimates related to future technical, economic, market, political, social and other conditions;

-are necessarily based upon a number of estimates and assumptions that, while considered reasonable by St George Mining, are inherently subject to significant technical, business, economic, competitive, political and social uncertainties and contingencies; and

-involve known and unknown risks and uncertainties that could cause actual events or results to differ materially from estimated or anticipated events or results reflected in such forward looking statements.

St George Mining disclaims any intent or obligation to update publicly any forward looking statements, whether as a result of new information, future events or results or otherwise. The words "believe", "expect", "anticipate", "indicate", "contemplate", "target", "plan", "intends", "continue", "budget", "estimate", "may", "will", "schedule" and similar expressions identify forward looking statements.

All forward looking statements made in this presentation are qualified by the foregoing cautionary statements. Investors are cautioned that forward looking statements are not guarantees of future performance and investors are cautioned not to put undue reliance on forward looking statements due to the inherent uncertaintyntherein.

COMPETENT PERSON STATEMENT:

The information in this report that relates to Exploration Targets, Exploration Results, Mineral Resources or Ore Reserves is based on information compiled by Mr Tim Hronsky, a Competent Person who is a Member of The Australasian Institute of Mining and Metallurgy. Mr Tim Hronsky is employed by Essential Risk Solutions Ltd which has been retained by St George Mining Limited to provide technical advice on mineral projects.

The information in this report that relates to Exploration Targets, Exploration Results, Mineral Resources or Ore Reserves regarding the Hawaii and Mt Alexander Projects is based on information compiled by Mr Matthew McCarthy, a Competent Person who is a Member of The Australasian Institute of Geoscientists. Mr McCarthy is employed by St George Mining Limited.

This ASX announcement contains information extracted from the following reports which are available on the Company's website at www.stgm.com.au:

- •
- 5 July 2017 High Grade Nickel-Copper-Cobalt-PGEs at Investigators
- 19 July 2017 High Grade Nickel-Copper-Cobalt-PGEs at Investigators
- 12 September 2017 Mt Alexander Exploration Update
- 26 October 2017 Drilling Commences at Mt Alexander
- 13 November 2017 Further High Grade Mineralisation at Mt Alexander
- 20 November 2017 Outstanding Intersection of Nickel-Copper Sulphides
- 30 November 2017 Drilling at Mt Alexander Update
- 7 December 2017 Further Nickel-Copper Sulphides Intersected at Mt Alexander
- 15 December 2017 Assays Confirm Best Ever Intersection at Mt Alexander
- 21 December 2017 Drilling Continues to Extend Mineralisation at Mt Alexander
- 9 January 2018 Assays Confirm Further High Grades at Mt Alexander
- 26 February 2018 St George to Resume Drilling at Mt Alexander
- 19 March 2018 Drilling of Nickel-Copper Sulphide Targets at Mt Alexander Resumes
- 4 April 2018 Nickel-Copper Sulphide Drilling at Mt Alexander Update
- 11 April 2018 Further Nickel-Copper Sulphides Intersected at Mt Alexander
- 19 April 2018 Nickel-Copper Sulphide Drilling at Mt Alexander Update

The Company confirms that it is not aware of any new information or data that materially affects the exploration results included in any original market announcements referred to in this report and that no material change in the results has occurred. The Company confirms that the form and context in which the Competent Person's findings are presented have not been materially modified from the original market announcements.