ASX / MEDIA RELEASE



5 December 2023

Presentation - 10th ABEC Advanced Batteries Conference, Shenzhen, China

St George Mining Limited (ASX: **SGQ**) is participating in the 10th ABEC Advanced Batteries Conference being held in Shenzhen, China from 4 to 6 December 2023.

A copy of the Presentation to be given today to the Conference by John Prineas, Executive Chairman is attached.

Authorised for release by the Board of St George Mining Limited.

For further information, please contact: John Prineas

Executive Chairman St George Mining Limited +61 411 421 253 john.prineas@stgm.com.au Peter Klinger
Media and Investor Relations
Cannings Purple
+61 411 251 540
pklinger@canningspurple.com.au



Lithium Supply Chain

Western Australia dominates upstream supply chain

- 50% of global lithium production is from Western Australia
- 98% of Australian lithium is exported to China

Total production in Australia of 405,000t LCE*

China dominates the downstream supply chain

- 60% of lithium processing capacity
- 65% of lithium-ion battery component manufacturing
- 77% of battery manufacturing

Source: Department of Industry, Science and Resources, September 2023

* estimated from Financial Year (ending 30th June) 2023 Annual Reports

Australia's lithium sector 11111 98% 50% of spodumeme of global lithium of refining could be exported to China, extraction, with 2nd in Australia by 2022-23 **2025**, ranking **4th** most resources Deposit Producing mine 0-100 QLD 0 100-500 O 500-1500 SA >1500 **Major lithium** deposits, Kt



Lithium in Australia: 2010

Only one producing mine in 2010

• Greenbushes – 347 Mt @ 1.5% Li₂O mineral resource (as at 31 Dec 2022)

• In 2010, Greenbushes produced 90% of global production; today Greenbushes produces 25% of global production

• Ownership: 49% Albemarle: 51% Tianqi JV (26% Tianqi, 25% IGO)

Source: Australian Institute of International Affairs



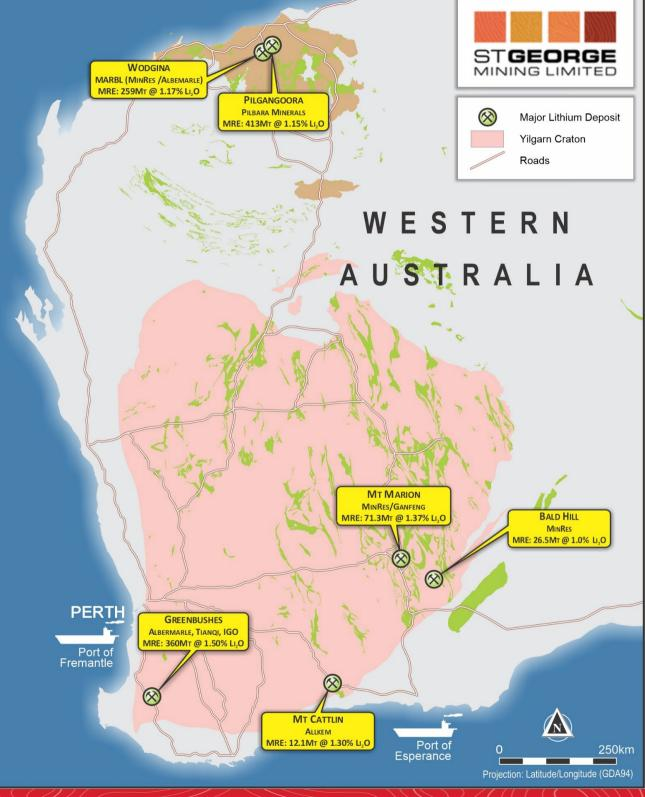
Lithium in Australia: 2023

Six producing mines in Western Australia

Mine	Product	Ownership	FY 2022 (LCE)	FY 2023 (LCE)
Greenbushes	SC 5.5% average assumed	ALB 49%, Tianqi/IGO JV 51%	154,000 t	203,000 t
Wodgina	SC 6.0% equivalent shipped	MIN 50%, ALB 50%	6,300 t	53,000 t
Mount Marion	SC 6.0% equivalent shipped	MIN 50%, Ganfeng 50%	45,000 t	44,000 t
Mount Cattlin	SC 5.6% in FY22, 5.3% in FY23	AKE 100%	27,000 t	17,000 t
Bald Hill	5.5% SC	Acquisition by MIN in progress	priv	vate
Pilgangoora	SC 5.5% average assumed	PLS 100%	49,000 t	84,000 t
Finniss, Northern Territory	DSO + SC 5.4%	CXO 100%	n/a	3,000 t

Refinery	Product	Ownership	FY 2022 (LCE)	FY 2023 (LCE)
Kwinana	Lithium Hydroxide	Tianqi 51%, IGO 49%	77 t	1,700 t
Kemerton	Lithium Hydroxide	ALB 100%	n/a	10,100 t

Source: annual reports; FY = financial year ending 30th June; LCE = Lithium Carbonate Equivalent; n/a = commercial production not reached; SC = Spodumene Concentrate; DSO = Direct Shipping Ore. ASX: AKE = Allkem Limited; NYSE: ALB = Albermarle Corporation; ASX: CXO = Core Lithium Ltd; Ganfeng = Ganfeng Lithium Group Co. Ltd (SZSE: 2460); ASX: IGO = IGO Limited; ASX: MIN = Mineral Resources Ltd; ASX: PLS = Pilbara Minerals Ltd; Tianqi = Tianqi Lithium Corporation (SZSE: 2466)



Lithium Growth Projects in Western Australia

Two projects currently in construction

- Expected to be in production by 2024/2025:
 - Kathleen Valley (Liontown Resources ASX: LTR) 74,000 tpa LCE in Spodumene Concentrate
 - Mt Holland + Kwinana Refinery (SQM 50%/WES 50%) -

50,000 tpa LiOH (or 44,000 tpa LCE)

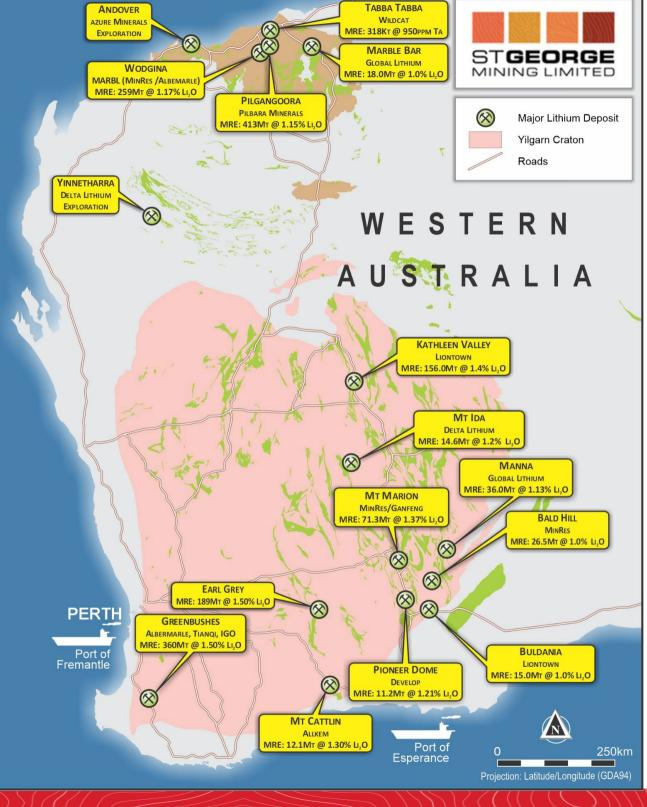
Other projects in mineral resource development and evaluation

- Additional 7 projects with a JORC compliant mineral resource
- Further 3 projects with discoveries that are likely to deliver substantial JORC compliant mineral resources, but more than 5 years to first production:
 - Andover (Azure Minerals Ltd ASX: AZS)
 - Tabba Tabba (Wildcat Resources ASX: WC8)
 - Yinnetharra (Delta Lithium ASX: DLI)

tpa = tonnes per annum

NYSE: SQM = Sociedad Química y Minera de Chile S.A.

ASX: WES = Wesfarmers Limited



Strong Lithium Discovery Potential Today



Azure Minerals Ltd (ASX: AZS)

Date of discovery	13 February 2023
Share price at discovery	A\$0.33
Market capitalisation at discovery	A\$100 million
Share price today	A\$4.00
Market capitalisation today	A\$1.9 billion
Target size of mineral resource	200 million tonnes

Wildcat Resources Ltd (ASX: WC8)

Date of project acquisition	17 May 2023
Share price at acquisition	A\$0.035
Market capitalisation at acquisition	A\$23 million
Discovery on 18 September 2023	
Share price today	\$0.80
Market capitalisation today	A\$820 million
Target size of mineral resource	+100 million tonnes

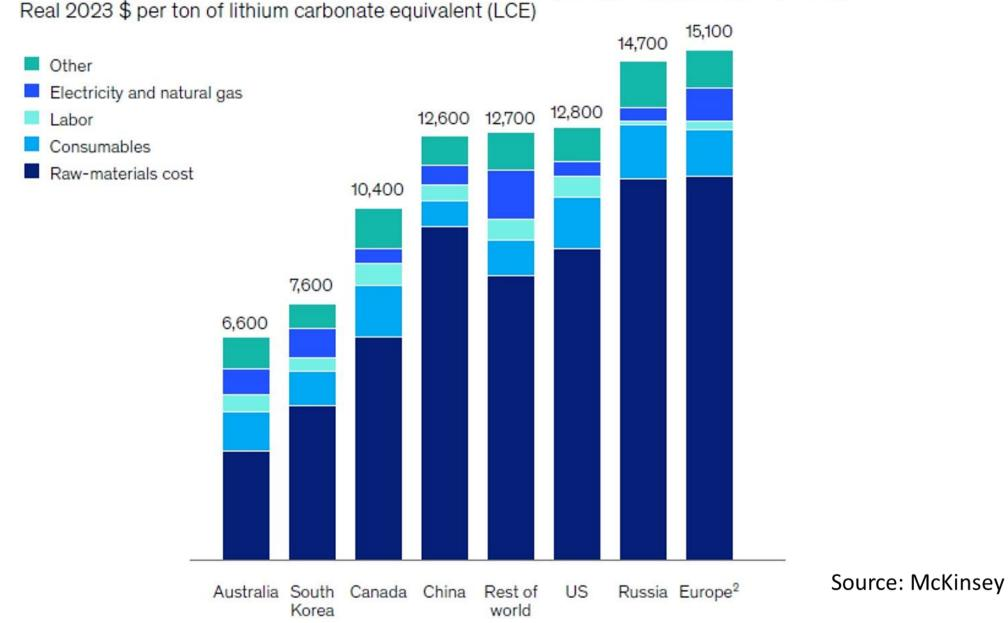
Downstream Processing Opportunity in WA

Only two conversion facilities in operation

- Lithium hydroxide plant in Kwinana (south of Perth):
 - Owned by Tianqi 51% and IGO 49%
 - 96,000 tpa LiOH planned capacity, but still progressing with ramp-up of Train 1 (24,000 tpa LiOH capacity)
- Lithium hydroxide plant in Kemerton (near Bunbury):
 - Owned by Albemarle 100%
 - 11,500t LiOH produced in FY2023
- Australia has potential to be the lowest cost producer of lithium hydroxide by:
 - establishing integrated operations creating substantial savings in transport and raw material costs
 - o using readily available low-cost renewable energy

Integrated Australian participants can produce lithium hydroxide at about 52 percent of the cost for the rest of the world.

Weighted average cost breakdown for lithium hydroxide (LiOH) refining facilities, 2030,1



St George Mining – Lithium Strategy

Discovery focus:

• Exploration for the discovery of major hard-rock lithium deposits with more than 30 million tonnes in mineral resources

Target areas:

 LCT (lithium-caesium-tantalum) corridors along strike from lithium mines and deposits

Corporate:

 Attract investment from global battery players with a long-term vision, and ongoing support for exploration and development



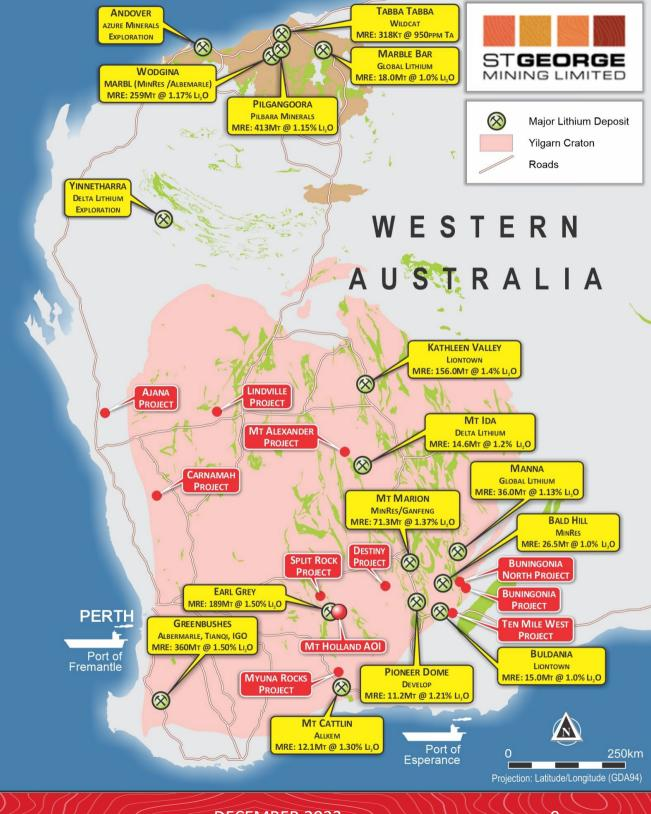
St George Mining – Lithium Projects in WA

Multiple lithium projects located in Western Australia – the world's best hard-rock lithium address

- Total landholding of:
 - 3,137 km² of granted exploration licences (37 EL)
 - 5,733 km² of exploration licences in application (29 ELA)
- New projects added in 2023:
 - Lithium Star portfolio of 7 projects (in joint venture with Amperex Technology Limited, which holds 10%)
 - Destiny Project covering +90km strike of the Ida Fault
- Most St George projects are in the 'lithium super province' located near spodumene producing mines and/or lithium deposits in development

EL = Exploration Licence; ELA = Exploration Licence Application

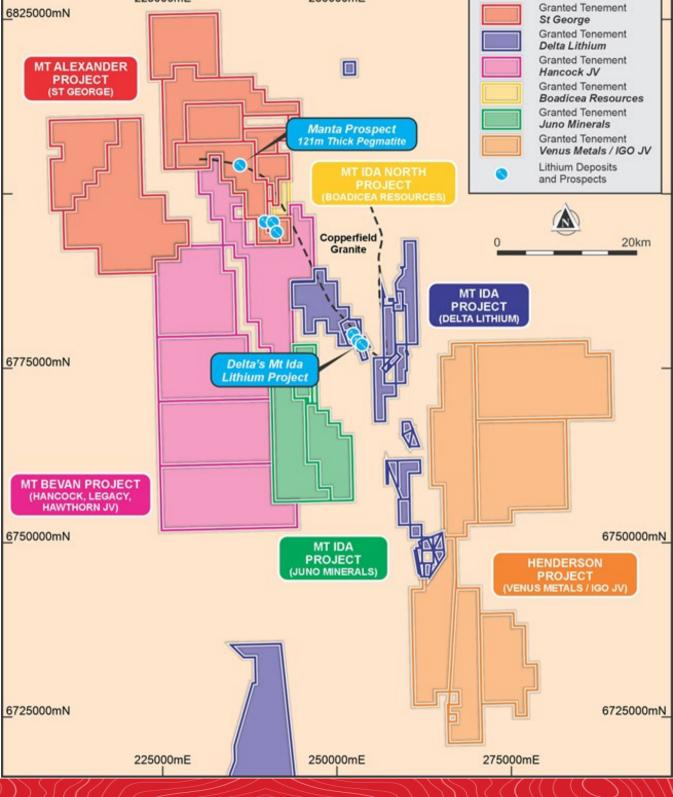
Right: St George projects shown by red labels



Mt Alexander Project

Strategic landholding in underexplored lithium province

- St George holds a large part of the new Mt Ida Lithium Province including +16km contact with the Copperfield Granite (source of lithium bearing pegmatites)
- Results in 2023 confirm a lithium bearing pegmatite system with:
 - o high-grade lithium up to 1.8% Li₂O from surface to vertical depths of 300m
 - o flat-lying pegmatites up to 121m thick intersected at the Manta Prospect
- Exploration continuing to discover the potential extensions of the pegmatite system
- Active exploration by major mining companies on adjacent ground:
 - Hancock Prospecting at the Mt Bevan Joint Venture (in JV with Indian Government controlled Legacy Iron, ASX: LCY)
 - Mineral Resources (ASX: MIN) is a 19.1% shareholder of Delta Lithium (ASX: DLI) which has a mineral resource of 14.6Mt @ 1.2% Li₂O at the Mt Ida lithium project
 - o IGO (ASX: IGO) is in joint venture with Venus Metals (ASX: VMC) at the Henderson project



Corporate Overview



Listed Shares		
984,086,562		
Listed Options		
39,188,238		
Share Price (4 Dec 2023)		
A\$0.036		
Debt		
Nil		

Key shareholders

Shanghai Jayson New Energy Materials Co., Ltd (11.73%)
Amperex Technology Limited (10% of Lithium Star Pty Ltd)
Sunwoda Electronic Co., Ltd



Pre-Mineral Resource Lithium Companies

Code	Company	Market Cap.	Key Lithium Project
AZS	Azure Minerals Ltd	A\$1,858m	Andover
WC8	Wildcat Resources Ltd	A\$968m	Tabba Tabba
LPM	Lithium Plus Minerals	A\$54m	Bynoe, Northern Territory
SGQ	St George Mining Ltd	A\$37m	Mt Alexander
TOR	Torque Metals Ltd	A\$22m	New Dawn
VMC	Venus Metals Corp. Ltd	A\$20m	Youanmi and Henderson JV
FTL	Firetail Resources Ltd	A\$15m	Yalgoo-Dalgaranga
L1M	Lightning Minerals Ltd	A\$7m	Dundas

St George Mining – Leadership Team



Directors	Management
John PRINEAS, Executive Chairman – founder and major shareholder of St George. Prior to starting St George, John had senior roles in the banking and legal sectors, including the role of Country Head, Australia for a global investment bank (Dresdner Bank AG, now Commerzbank AG) with a focus on project and acquisition finance for resources and infrastructure projects.	Julian HANNA , General Manager – Growth and Development – over 35 years experience in exploration, development, mining and corporate growth. Former Managing Director of nickel miner Western Areas and copper explorer MOD Resources Ltd, both delivering new discoveries and growth during his leadership.
John DAWSON , Non-Executive Director – over 30 years in the finance and mining sectors where he occupied very senior roles with global investment banks Goldman Sachs and Dresdner Kleinwort Wasserstein.	Charles WILKINSON, Technical Consultant – over 35 years as a geologist with 16 years at WMC including as Exploration Manager – Nickel and 9 years with Western Areas Ltd as General Manager Exploration.
Sarah SHIPWAY , Non-Executive Director/Company Secretary – Chartered Accountant with extensive experience in advising listed exploration companies.	Dave MAHON , Exploration Manager – joined St George in 2018 and has managed all exploration programs. Previously managed exploration at Northern Star Resources Ltd and Western Areas Ltd.



Forward looking statements and disclosures



The information in this report that relates to Exploration Targets, Exploration Results, Mineral Resources or Ore Reserves is based on information compiled by Mr Dave Mahon, a Competent Person who is a Member of The Australian Institute of Geoscientists. Mr Mahon is a full-time employee of St George Mining Limited to provide technical advice on mineral projects and holds performance rights in the Company.

This ASX announcement contains information extracted from the following reports which are available on the Company's website at www.stgm.com.au:

- 7 September 2022 Significant Lithium Potential at Mt Alexander
- 20 September 2022 Significant Expansion of Lithium Potential
- 12 October 2022 High-Grade Lithium Confirmed at Mt Alexander
- 4 November 2022 Drilling Intersects Pegmatites with Visible Lithium
- 21 December 2022 More Positive Lithium Results at Mt Alexander
- 6 February 2023 Lithium Exploration Commences at Mt Alexander
- 21 February 2023 Lithium Drilling Underway at Mt Alexander
- 29 March 2023 121 Metre Pegmatite Intersected at Mt Alexander
- 29 May 2023 Mt Alexander Lithium Exploration Update

- 5 July 2023 Lithium Results for Mt Alexander
- 8 August 2023 Acquisition of Strategic Lithium Projects
- 5 September 2023 Base Metals Discovered at Ajana
- 11 September 2023 Exploration Commences at Woolgangie
- 17 October 2023 Investment by World Leader in Lithium-ion Batteries
- 18 October 2023 Lithium Exploration Underway at Mt Alexander
- 9 November 2023 Strategic Investment from Global battery Investor

The Company confirms that it is not aware of any new information or data that materially affects the exploration results included in any original market announcements referred to in this report and that no material change in the results has occurred. The Company confirms that the form and context in which the Competent Person's findings are presented have not been materially modified from the original market announcements.

Disclaimer

Certain statements contained in this presentation, including information as to the future financial or operating performance of St George Mining Limited (ASX:SGQ) and its projects, are forward looking statements:

- may include, among other things, statements regarding targets, estimates and assumptions in respect of mineral resources and mineral resources and prices, recovery costs and results, capital expenditures, and are or may be based on assumptions and estimates related to future technical, economic, market, political, social and other conditions;
- are necessarily based upon a number of estimates and assumptions that, while considered reasonable by St George Mining, are inherently subject to significant technical, business, economic, competitive, political and social uncertainties and contingencies; and
- involve known and unknown risks and uncertainties that could cause actual events or results to differ materially from estimated or anticipated events.
 St George Mining disclaims any intent or obligation to update publicly any forward-looking statements, whether as a result of new information, future events or results or otherwise. The words "believe", "expect", "anticipate", "indicate", "contemplate", "target", "plan", "intends", "continue", "budget", "estimate", "may", "will", "schedule" and similar expressions identify forward looking statements.

All forward looking statements made in this presentation are qualified by the foregoing cautionary statements due to the inherent uncertainty therein.